

Repair Parts for Xtreme mand XP Xtreme 220cc Lowers

406892L

ΕN



Important Safety Instructions

Read all warnings and instructions in manual 311762. Save those instructions.

25D236 Full Repair Kit - Graco Formulated UHMWPE/Leather (Abrasive Applications)

25D246 Full Repair Kit - PTFE

(Chemical Resistance and Higher Temperatures)

25D260 Seal Full Repair Kit - Graco Formulated UHMWPE/PTFE (Chemical Resistance and Durability Below 140° F (60° C)

26D697 Full Repair Kit - PTFE/Leather (PFP Applications)

Bulk Pack Replacement Parts

↑ Torque to 190-210 ft-lb (258-285 N•m).

2 Torque to 125 ft-lb (169 N•m).

Torque to 135-150 ft-lb (183-203 N•m).

Torque to 40-60 ft-lb (52-82 N•m).

Apply lubricant to threads before assembly.

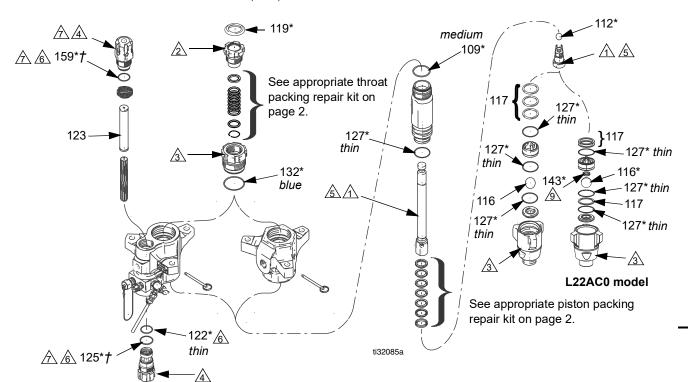
Lubricate.

Circular grooves on top filter caps (not included) indicates pump series. See page 3 for detailed information.

8. Thick, medium, and thin refers to the relative cross-section thickness of the o-rings.

Inlet spring (143) is only used in XP proportioner pumps. If using this kit to repair a lower used on the XM PFP system, do not use spring (143). Discard the spring.

NOTE: Non-filter models do not use items 122, 125, and 159.



Bulk Pack Replacement Parts

Ref.	Part	Description	Qty.
103*		THROAT PACKINGS	1
104*		PISTON PACKINGS	1
109*	244893	O-RING, PTFE, top cylinder; medium	1
		(10/pack)	
112*	244898	BALL, piston, 7/8 in. (22 mm)	1
		diameter (3/pack)	
116*	253030	BALL, inlet, 1.5 in. (38 mm) diameter	1
		(3/pack)	
117	244856	SHIM, inlet, ball guide (9/pack)	3
119*	244999	PLUG, throat seal (10/pack)	1
119*	247395	PLUG, throat seal (10/pack)	
122*	244895	O-RING, filter; thin, PTFE	1
		(10/pack)	
123	238436	STRAINER, 30 mesh screen,	1
		5.65 in. (143.5 mm) (25/pack)	
123	224458	STRAINER, 30 mesh screen,	1
		5.65 in. (143.5 mm) (2/pack)	
123	224459	STRAINER, 60 mesh screen,	1
		5.65 in. (143.5 mm) (2/pack)	
123	238438	STRAINER, 60 mesh screen,	1
		5.65 in. (143.5 mm) (25/pack)	
125* <i>†</i>	262484	O-RING, lower cap (10/pack)	1
4074	244896	For Series A pumps (10/pack)	1
127*	244894	O-RING, PTFE; thin (10/pack)	4
132*	244891	O-RING, PTFE, blue (10/pack)	1
143*	116802	SPRING, foot valve; 262793 only	1
159* <i>†</i>	262483 244895	O-RING, top cap (10 pack)	1 1
	244095	For Series A pumps (10/pack)	- 1

Included in Seal Repair Kits.

See page 3 to match correct o-ring with pump series. Discard unused o-rings; they do not fit different series pumps.

Thick, medium, and thin refers to the relative cross-section thickness of the o-rings.

NOTE: The L22AC0 model uses a 30 mesh filter.

Full Repair Kit - PTFE - *25D246

Throat Packings:

(*Includes items shown in Replacement Parts table)

Piston Packings:

Lips Face Down Lips Face Up 103b —**▶**□ 104a **→**✓ \triangle $\exists \Diamond$ white $\overline{}$ white ∇ 103e 104e ∇ <u></u> <u></u> ∇ ∇ 104b —>€ M 103f ---Lubricate Packings

Throat Seal Repair Kit - PTFE - 25D153

Includes:

Ref.	Description	Qty.
103a	GLAND, male, throat	1
103b	GLAND, female, throat	1
103e	V-PACKING, PTFE, throat (white)	7
103f	WAVE SPRING	1

Piston Seal Repair Kit - PTFE - 25D163

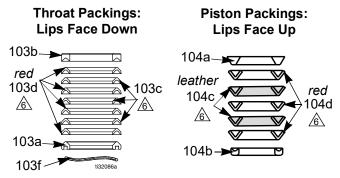
Includes:

Ref.	Description	Qty.
104a	GLAND, male, piston	1
104b	GLAND, female, piston	1
104e	V-PACKING, PTFE, piston (white)	5

2 406892L

Full Repair Kit - Graco Formulated UHMWPE/Leather - *25D236

(*Includes items shown in Replacement Parts table)



Lubricate Packings

(soak leather packings in oil for 1 hour)

Throat Seal Repair Kit - Graco Formulated UHMWPE/Leather - 25D136

Includes:

Ref. Description	Qty.
103a GLAND, male, throat	1
103b GLAND, female, throat	1
103c V-PACKING, leather, throat	3
103d V-PACKING, UHMWPE, throat (red)	4
103f WAVE SPRING	1

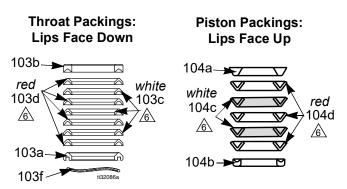
Piston Seal Repair Kit - Graco Formulated UHMPWPE/Leather - 25D143

Includes:

Ref. Descri	ption	Qty.
104a GLANI	D, male, piston	1
104b GLAND	D, female, piston	1
104c V-PAC	KING, leather, piston	2
104d V-PAC	KING, UHMWPE, piston (red)	3

Full Repair Kit - Graco Formulated UHMWPE/PTFE - *25D260

(*Includes items shown in Replacement Parts table)



Lubricate Packings

Throat Seal Repair Kit - Graco Formulated UHMWPE/PTFE - 25D177

Includes:

Ref.	Description	Qty.
103a	GLAND, male, throat	1
103b	GLAND, female, throat	1
103c	V-PACKING, PTFE, throat (white)	3
103d	V-PACKING, UHMWPE, throat (red)	4
103f	WAVE SPRING	1

Piston Seal Repair Kit - Graco Formulated UHMWPE - PTFE - 25D191

Includes:

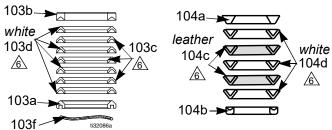
Ref.	Description	Qty.
104a	GLAND, male, piston	1
104b	GLAND, female, piston	1
	V-PACKING, PTFE, piston (white)	2
104d	V-PACKING, UHMWPE, piston (red)	3

406892L 3

Full Repair Kit - Graco Formulated PTFE/Leather - *26D697

(*Includes items shown in Replacement Parts table)

Throat Packings: Lips Face Down b 104a



Lubricate Packings

(soak leather packings in oil for 1 hour)

Throat Seal Repair Kit - Graco Formulated PTFE/Leather - 260842

Includes:

Ref.	Description	Qty.
103a	GLAND, male, throat	1
103b	GLAND, female, throat	1
103c	V-PACKING, leather, throat	3
103d	V-PACKING, PTFE, throat (white)	4
103f	WAVE SPRING	1

Piston Seal Repair Kit - Graco Formulated PTFE/Leather - 26D696

Includes:

Ref.	Description	Qty.
104a	GLAND, male, piston	1
104b	GLAND, female, piston	1
104c	V-PACKING, leather, piston	2
104d	V-PACKING, PTFE, piston (white)	3

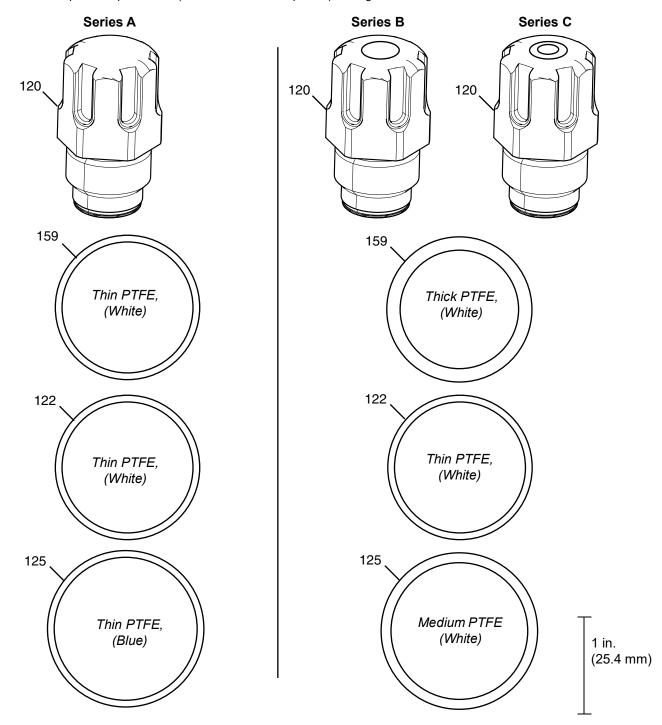
4 406892L

O-ring Chart

The pump series for all Xtreme and XP lowers are identified by the circular grooves on the top filter cap. Use the chart below to match the correct o-rings when rebuilding the pump.

The original filter cap seals were changed in 2010 for improved sealing. The o-rings are not interchangeable between different series filter caps. See **24F975 Filter Cap Conversion Kit**, page 4.

Note: The top filter cap is shown (not included in the repair kit). O-rings below are shown at actual size.



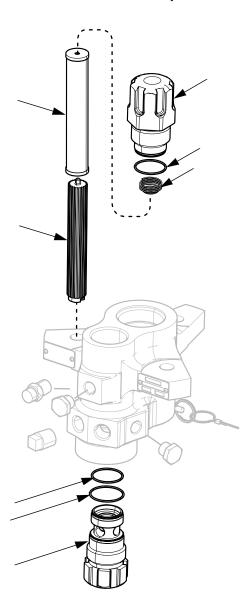
406892L 5

24F975 Filter Cap Conversion Kit

Purchase **24F975 Filter Cap Conversion Kit** to improve sealing of Series A filters. Includes components shown. See manual 406882 for more information.

Benefits:

- · Compatible with all sizes.
- · Improves sealing
- · Ensures filters are installed correctly



All written and visual data contained in this document reflects the latest product information available at the time of publication.

Graco reserves the right to make changes at any time without notice.

For patent information, see www.graco.com/patents.

Original instructions. This manual contains English. MM 406892

Graco Headquarters: Minneapolis International Offices: Belgium, China, Japan, Korea

GRACO INC. AND SUBSIDIARIES • P.O. BOX 1441 • MINNEAPOLIS MN 55440-1441 • USA Copyright 2010, Graco Inc. All Graco manufacturing locations are registered to ISO 9001.

www.graco.com Revision L, August 2022