

Ported Modu-Flo[®] Intermediate Base Plate Component Assembly

313830F

ΕN

For professional use only.



Important Safety Instructions

Read all warnings and instructions in this manual. Save these instructions.

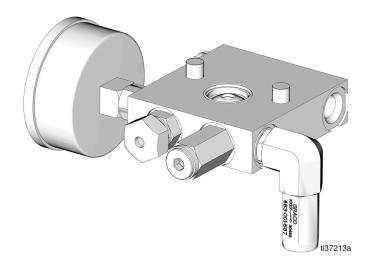
Part Numbers:

563323, 563330 - Wall Mount (NPT)

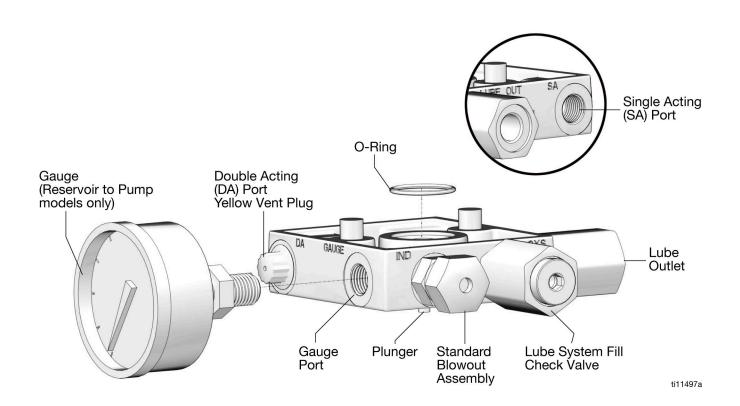
563324, 563331, 563333 - Reservoir to Pump (NPT)

563355 - Reservoir to Pump (SAE)

563357 - Reservoir to Pump (BSPP)



Port Name	Function
DA (Double Acting)	Single Acting Model Pumps: Port is fitted with plastic vent orifice plug so air can be exhausted on piston return stroke. Double Acting Model Pumps: Port has air or hydraulic supply connected to it. Fluid directed to this port causes the pump to retract to the loading position.
Gauge (Reservoir to Pump manifold only)	Port for attaching a pressure gauge to indicate pump output pressure. This port is common to the LUBE OUT port.
IND	Port for attaching a blowout or pressure indicating assembly. This port is common to the LUBE OUT port.
SYS FILL	Port is for attaching an inlet check valve. This allows the lubrication lines to be filled by an outside source of lubricant so that the pump does not cycle excessively when filling the system.
LUBE OUT	Port the system being lubricated is connected to. An outlet check valve is installed here.
SA (Single Acting)	Port has a pneumatic or hydraulic supply source connected to it. Fluid directed to this port causes the pump to dispense.
LUBE IN (Wall Mount manifold only)	Port for remote reservoir or tank line connection.



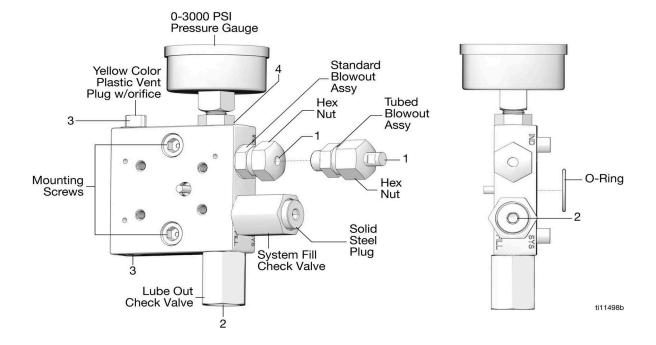
2 313830F

Parts

Port	Thread Size	Model
1	1/4 in. unthreaded opening	563323
		563324
		563355
	1/8 in 27 NPTF	563330
		563331
		563333
	1/8 in 28 BSPP	563357
2	1/4 in 18 NPSF	563330
		563323
		563333
		563331
		563324
	9/16 in 18 SAE	563355
	1/4 in 19 BSPP	563357
	(ISO 1179-0 ports)	
	1/4 in 18 NPSF	563330
		563323
		563333
3		563331
		563324
	9/16 in 18 SAE	563355
	1/4 in 19 BSPP	563357
	3/8 in 18 NPSF	563330
		563323
	1/4 in 18 NPSF	563333
4		563331
		563324
	9/16 in 18 SAE	563355
	1/4 in 19 BSPP	563357

PSI (bar)*		Color Code	Part No.
900	(62.0)	Black	557431
1175	(81.0)	Green	557432
1450	(99.9)	Yellow	557433
1750	(120.7)	Red	557434
2050	(141.4)	Orange	557435
2350	(162.0)	Aluminum	557436
2650	(182.6)	Pink	557437
2950	(203.0)	Blue	557438
3250	(220.1)	Purple	557439

*Discs up to 2,350 PSI (162.0 bar) have a tolerance of ± 500 psi (34.5 bar). Discs greater than 2350 PSI (162.0 bar) have a tolerance of $\pm 20\%$.



313830F 3

Instructions

NPT Models

- Tighten connections securely.
- Use PTFE tape or pipe sealant.

BSPP and SAE Models

- Tighten all connections securely.
- Do NOT use pipe sealant or PTFE tape.

All Models

 Spare yellow discs,1450 psi., (100 bar, 10 MPa) supplied in bag. Tighten hex nut to 5 ft lbs (6.7 N·m) when replacing.

Pneumatic Solenoid

General

Part Number	Voltage
563315	115 VAC
563332	24 VDC

The pneumatic solenoid is sold separately. The solenoid valve is supplied with a selection plate in a normally closed configuration.

Installation

- Ensure the O-rings are in place.
- Mount the solenoid valve to the pump manifold port stamped S.A. with the valve bolt.
- Torque to 10-15 ft lbs (13.4-20.1 N·m).

4 313830F

California Proposition 65

MARNING: This product can expose you to chemicals known to the State of California to cause cancer and birth defects or other reproductive harm. For more information, go to www.P65warnings.ca.gov.

313830F 5

Graco Information

For the latest information about Graco products, visit www.graco.com.

For patent information, see www.graco.com/patents.

TO PLACE AN ORDER, contact your Graco distributor or call to identify the nearest distributor.

Phone: 612-623-6928 or Toll Free: 1-800-533-9655, Fax: 612-378-3590

All written and visual data contained in this document reflects the latest product information available at the time of publication.

Graco reserves the right to make changes at any time without notice.

Original instructions. This manual contains English. MM 313830

Graco Headquarters: Minneapolis International Offices: Belgium, China, Japan, Korea

GRACO INC. AND SUBSIDIARIES • P.O. BOX 1441 • MINNEAPOLIS MN 55440-1441 • USA Copyright 2009, Graco Inc. All Graco manufacturing locations are registered to ISO 9001.