

## **Graco Has You Covered**

No matter what the application, Graco has the solution

Whether you're spraying foam or applying polyurea coatings, Graco Reactor

Plural-Component Systems help you get the job done with superior results.

Available in air, electric or hydraulic technology -

we have the right equipment to meet your needs.

## Which System is right for you? .....

Technology types: A = air, E = electric H = hydraulic



Portable and Touch-up Systems

SPRAY FOAM	COATINGS
APPLICATIONS	APPLICATIONS
E-10	E-10hp



**Entry-level Systems** 

SPRAY FOAM APPLICATIONS	COATINGS APPLICATIONS		
A-25	A-XP1		
E-20	E-10hp		
	E-XP1		



Mid-production Systems

SPRAY FOAM APPLICATIONS	COATINGS APPLICATIONS
E-30	E-XP2
H-30	H-XP2



High-production Systems

SPRAY FOAM APPLICATIONS	COATINGS APPLICATIONS
H-40	H-XP3
H-50	



Integrated PowerStation\*

SPRAY FOAM APPLICATIONS	COATINGS APPLICATIONS
E-30	E-XP2
H-30	H-XP2

\*Turnkey systems available



# Understand Spray Performance

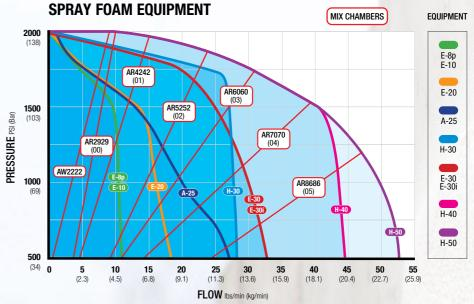
## Performance charts with mix chamber choices

Use these charts to help identify the system that will work most efficiently with each mix chamber.

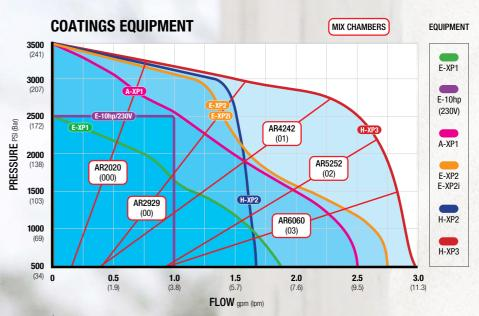
Flow rates are based on a material viscosity of 60 cps. See examples to the right<sup>†</sup>.



() GRACO



<sup>†</sup>Electric unit performance curves are based on typical spraying conditions. Periods of continuous spraying or very high ambient temperatures reduce the performance envelop. Hydraulic system performance curves allow for continuous spray conditions.



<sup>†</sup> Electric unit performance curves are based on typical spraying conditions. Periods of continuous spraying or very high ambient temperatures reduce the performance envelop. Hydraulic system performance curves allow for continuous spray conditions.

## New Reactor Technology

Like you, we want customers to be completely satisfied with their spray foam and coatings application investment. Graco's goal is to provide equipment advancements that help you and your crews apply materials more accurately and more efficiently – as the material suppliers intended, to help grow your business.

#### **Reactor Connect**

Reactor Connect lets you view your fleet and make real time adjustments to your proportioner all from your smartphone.

1:25

Model: E-30 Status: Active Spray

Graco Demo

#### **Sprayers:**

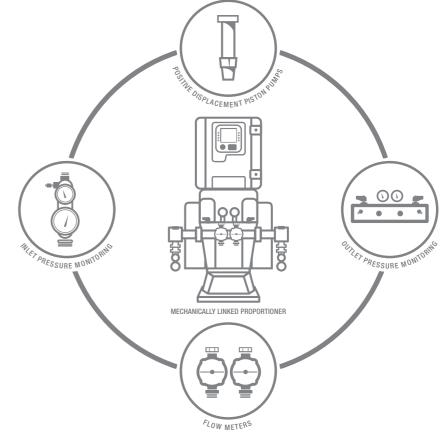
- Control your Reactor 2 with your phone
- Save time when you're spraying. Adjust the Reactor without having to go back to your rig.

#### Owners/Managers:

 Monitor your rigs/crews with the multi-system dashboard Troubleshoot an issue quiuckly by being able to see real-time machine conditions

 Provide documentation to a customer that material was sprayed on-ratio to the manufacturers specs

• Use reports to better understand your business, your equipment and your employees



#### **Ratio Assurance**

Since no single method can easily and accurately detect all potential issues that may cause off-ratio foam to be sprayed, Graco has designed a multi-tiered system with built in redundancies that will provide the best results in monitoring and maintaining on-ratio spraying.

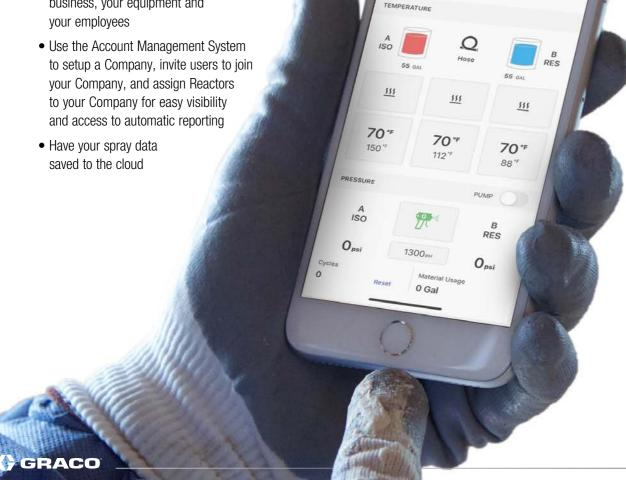
#### A robust Ratio Control System is more than just flow meters:

Mechanically linked pumps

- Outlet pressure monitoring
- Positive displacement piston pumps
- Flow meters

Inlet pressure monitoring

Ratio Assurance is now included with all new Reactor 2 elite models. Retrofit kits are available for any Reactor 2 model in the field. For more information visit www.graco.com/ratioassurance



## **Portable and Touch-up Systems**

**Boost Heat** 

• Easy disassembly and maintenance


## What portable and touch-up systems can do for you:

- Save time get small jobs done fast without sacrificing performance
- **Self-contained system** no transfer pumps required
- Easy to use single knob motor operations
- Consistency uses standard spray guns you're familiar with

## **Reactor E-10hp and E-10**

Expand your business with polyurea applications. The Reactor E-10hp and E-10 sprayer are a smart, affordable investment that will help grow your business. Even though they're an entry level system, they pack plenty of power and use standard residential electrical outlets no generator is needed.





Provides accurate tank temperature readings

Temperature Guages in Y-Strainers

Reactor E-10hp

## Entry-level Systems

### What an entry-level system can do for you:

- Easy to maneuver wheeled carts let you get closer to the job
- Easy to use best for low to medium-output applications
- Affordability excellent value for residential and commercial use

## Reactor E-20, E-XP1, A-25 and A-XP1

Equipped with material data and system diagnostics, the Reactor E-20 and E-XP1 systems provide total control for spraying foam insulation and coatings. The Reactor A-25 and A-XP1 air systems have the ability to maintain consistent temperature control, even when you're spraying at maximum flow rates resulting in better quality foam or coatings.

#### DataTrak™ Control

· Resettable counter tracks material usage

#### Three Heat Zones

- Three independent heat zones -ISO, resin and hose heat
- Provide accurate heat control to handle different chemical viscosities
- Digital temperature controls

#### Recirculation Manifold

• A quick, easy way to balance system pressures

#### Hybrid Heater

• Provides better temperature control

#### Quick Knockdown Pumps

- · Allows for easy service
- Fast disassembly

## Simple Control

 Digital heat and pressure controls

## Reliability

- · Powerful hybrid heaters
- Accurate heating with precise temperature sensing



- Longer-lasting modular heater
- Minimize downtime

#### Hose Heat Transformer

• Does not require tap settings

Reactor A-25

ISO Pump Lube System

• Prevents isocyanate crystallization on the pump seal and shaft



· Quick knockdown for easy maintenance





**Reactor E-20** 



# Mid-production Systems

### What an electric system can do for you:

- Increase productivity plenty of power for most residential and commercial applications
- Consistent spray pattern minimizes pressure fluctuations on pump changeover
- Space savings smaller footprint when compared to other spray systems

### **Reactor 2 Electric Series**

With proven reliability the Reactor 2 E-series is the industry's preferred system. Reactor 2 models are available as an E-30 and E-XP2. Additional mid-production models include the H-30 and H-XP2.

These models and their details are found on page 8.

#### Resistance Control Mode

- Provides full hose temperature control without RTD cables or Fluid Temperature Sensor
- Increased material yield and productivity
- Less downtime and repair costs

#### **Advanced Controls**

- Easy to operate Advanced Display Module interface
- Reactor Connect hardware included with all models

### **Brushless Electric Motor**

- Improved control and performance
- No maintenance needed
- Longer life

#### \*Elite Models

- Inlet pressure and temperature sensors
- Xtreme-Wrap™ Scuff Guard on heated hoses when ordered as a package
- Ratio Assurance System

## Oval Gear Flow Meters

- Simple and robust design
- Ideally suited for high flow rate measurements
- Accuracy of +/- 1%
- Included on elite models
- Kits available to add to all Reactor 2 models





# High-production Systems

## What a hydraulic system can do for you:

- Dependability robust, durable, longest life spray system
- **Reduced downtime** allows for longer time in-between required maintenance
- Increased daily productivity capable of extremely high duty cycles

### **Reactor 2 Hydraulic Series**

Graco's line of hydraulic Reactors brings increased yield and performance to high-output spraying. Ideal for in-plant OEMs or applicators that spray high volume. Reactor 2 models are available in an H-30, H-40, H-50, H-XP2 and H-XP3.

#### Resistance Control Mode

- Provides full hose temperature control without RTD cables or Fluid Temperature Sensor
- Increased material yield and productivity
- Less downtime and repair costs

#### \*Elite Models

- Inlet pressure and temperature sensors
- Xtreme-Wrap<sup>™</sup> Scuff Guard on heated hoses when ordered as a package
- Ratio Assurance System

#### **Advanced Controls**

- Easy to operate Advanced Display Module interface
- Reactor Connect hardware included with all models

### Ergonomic Set-up

 Electronics are above the pumps – comfortable height for easier service

### **Voltage Jumpers**

 Available on H-30 and H-XP2 (inside electronics cabinet) allows for one model to be wired to different voltages

## Horizontal Pump Line


• Slower cycle rate

### Easy Troubleshooting Diagnosis

- Troubleshooting Y-strainers for analog temperature and pressure gauges
- Inlet pressure and temperature is displayed and recorded on ADM

#### Oval Gear Flow Meters

- Simple and robust design
- Ideally suited for high flow rate measurements
- Accuracy of +/- 1%
- Included on elite models
- Kits available to add to all Reactor 2 models



## Integrated PowerStation

### What the PowerStation system can do for you:

- Save time easy to install into a rig since it's prewired with components already selected and installed
- Save diesel fuel costs an average of \$4,000 annually
- Improved heating capacity efficient heating system can quickly get your chemicals up to temperature to reduce recirculation times

## **PowerStation Turnkey Solution**

The Integrated PowerStation can be ordered with many options including a complete turnkey solution that comes fully wired and assembled from Graco with either a Reactor E-30 or Reactor H-30 proportioner.



See brochure 350188 for more details

#### Reactor 2 Proportioner

 Plug and Play design allows standard Reactor 2 models to be used: E-30, E-XP2, H-30 and H-XP2

## Optional Fuel Tank and Pallet

 Fuel tank and pallet are separate optional items to maximize your configurations

### **Distribution Panels**

- Electric Panel has breaker space provided for 30+ amps auxiliary power at 240V
- Air Control Panel has AC on/off and controls air pressure for feed pumps, agitator and gun

### Optional Reactor 2 Pallet

 Easily attaches to Integrated PowerStation pallet for maximum portability

## Compact Design

- Self contained on a single pallet for easy setup and mobility
- Pallet designed for easy connection with Reactor and fuel tank pallets



#### Genset

- 33.6kW Tier 4 Final Diesel Engine
- Mecc Alte, 22kW alternator



# Integrated PowerStation Technical Information

The Graco Integrated PowerStation has your needs in mind. Compact, portable and easily configured to meet the demands of your business.



#### Configured options for your PowerStation

The PowerStation (IPS) can be configured with the proportioner and genset separated in the spray rig to provide layout and weight balancing options.

DESCRIPTION	Integrated PowerStation Tier 4 Final, no air compressor	Integrated PowerStation Tier 4 Final, 20 cfm air compressor	Integrated PowerStation Tier 4 Final, 35 cfm air compressor		
IPS MODEL NUMBER	979200	979201	979202		
TURNKEY SYSTEMS MODEL NUMBER	NA	NA	E-30 - 998010 E-30 PKG* - AH8010 H-30 - 998020 H-30 PKG* - AH8020		
ENGINE		Kohler KDI1903TCR, 33.6 kW			
ALTERNATOR	Mecc Alte, 240V, 1-PH, 90A, 22 kVA				
COMPRESSOR	Not Included	Hydrovane HV04: 20 cfm, 5HP	Hydrovane HR07: 35 cfm, 10HP		
AIR DRYER	Not Included	Hankison HIT20: 22 cfm	Hankison HIT35: 35 cfm		
AUXILIARY POWER	20 or 35 ctm Air Compressor A kW honet heat: 31 /A (a) 240V				
AIR CONTROLS	Not Included	Included	Included		
PALLET SIZE	46.75 x 37.5 x 58 in (W x L x H)	46.75 x 37.5 x 58 in (W x L x H)	46.75 x 37.5 x 58 in (W x L x H)		
WEIGHT	1690 lbs	1820 lbs	1900 lbs		
FUEL CONSUMPTION	25% Engine Load: 0.49 gal/hr 50% Engine Load: 0.97 gal/hr 75% Engine Load: 1.46 gal/hr 100% Engine Load: 1.94 gal/hr				
FUEL TANK	Not Included (optional kit 24K390)				
ELECTRICAL PANEL	Square D: QO Load Center				

\*Turnkey package includes: Fusion AP gun, whip hose and 5 spray hoses (24Y240)



## Equipment for Spray Foam Applications















	Air (A Series)	Electric (E Series)			Hydraulic (H Series)		
MODEL	A-25	E-10	E-20	Reactor 2 E-30™	Reactor 2 H-30™	Reactor 2 H-40™	Reactor 2 H-50™
Max Working Pressure	2000 psi (138 bar, 13.8 MPa) 28 scfm air consumption@100 psi	2000 psi (138 bar, 13.8 MPa)	2000 psi (138 bar, 13.8 MPa)	2000 psi (138 bar, 13.8 MPa)	2000 psi (138 bar, 13.8 MPa)	2000 psi (138 bar, 13.8 MPa)	2000 psi (138 bar, 13.8 MPa)
Min Working Pressure	N/A	N/A	N/A	N/A	700 psi (48 bar, 4.8 MPa)	600 psi (41 bar, 4.1 MPa)	600 psi (41 bar, 4.1 MPa)
Max Hose Length	210 ft (64 m)	105 ft (32 m)	210 ft (64 m)	310 ft (94 m)	310 ft (94 m)	410 ft (125 m)	410 ft (125 m)
Max Fluid Temp	190°F (88°C)	160°F (71°C)	190°F (88°C)	190°F (88°C)	190°F (88°C)	190°F (88°C)	190°F (88°C)
Output	25 lb (11.4 kg)/min	12 lb (5.4 kg)/min	20 lb (9 kg)/min	30 lb (13.6 kg)/min	28 lb (12.3 kg)/min	45 lb (20 kg)/min	52 lb (23.6 kg)/min
Weight	250 lb (113 kg)	Heated: 160 lb (72 kg) Unheated: 150 lb (68 kg)	342 lb (155 kg)	355 lb (161 kg)	10 kW: 530 lb (240 kg) 15 kW: 556 lb (252 kg)	600 lb (272 kg)	600 lb (272 kg)
Reactor App Compatible	No	No	Yes	Yes	Yes	Yes	Yes
	With 6.0 kW heater: 262614 *Amps 230V, 1-ph — 40A 230V, 3-ph — 32A 380V, 3-ph — 18.5A	With 1.7 kW heater: 120V, 2-cord 249570 With 2.0 kW heater: 240V, 2-cord 249571 240V, 1-cord 249572 Unheated ambient system: 120V 249576 240V 249577	With 6.0 kW heater: 230V, 1-ph — 48A 259025 230V, 3-ph — 32A 259034 400V, 3-ph — 24A 259030	With 10.2 kW heater: 272110 - Elite 272010 - standard  With 15.3 kW heater: 272111 - Elite 272011 - standard  *Amps 10kW: 230V, 1-ph — 78A 230V, 3-ph — 50A 400V, 3-ph — 34A  15kW: 230V, 1-ph — 100A 230V, 3-ph — 62A 400V, 3-ph — 62A	With 10.2 kW heater: 17H131 - Elite 17H031 - standard  With 15.3 kW heater: 17H132 - Elite 17H032 - standard  *Amps 10kW: 230V, 1-ph — 79A 230V, 3-ph — 46A 400V, 3-ph — 35A  15kW: 230V, 1-ph — 100A 230V, 3-ph — 59A 400V, 3-ph — 59A	With 15.3 kW heater: 230V, 3-ph — 71A 17H143 - Elite 17H043 - standard 400V, 3-ph — 41A 17H145 - Elite 17H045 - standard With 20.4 kW heater: 230V, 3-ph — 95A 17H144 - Elite 17H044 - standard 400V, 3-ph — 52A 17H146 - Elite 17H046 - standard	With 20.4 kW heater: 230V, 3-ph — 95A 17H153 - Elite 17H053 - standard 400V, 3-ph — 52A 17H156 - Elite 17H056 - standard
Packages	‡	‡	‡	‡ Δ	‡ Δ	‡ Δ	‡ Δ
Operation manual	3A1569	311075	312065	333023	334945	334945	334945
Repair manual	3A1570	311075	312066	333024	334946	334946	334946

\*Reactor systems can be wired for all voltages: 230V - 1ph; 230V - 3ph; 400V - 3ph

‡ Basic packages available

Δ Additional hose packages available

**‡** Basic Packages — Most Reactor systems are available in a basic package, which includes:

• System

• Whip hose

• Spray hose

• Choice of gun Fusion® AP, PC, CS or Probler® P2

To order this package, replace the first two part numbers with the gun type. Fusion AP = AP; Fusion PC = FP; Fusion CS = CS; Probler P2 = P2

For example: System 272110 in a basic package with a Fusion AP gun, becomes part number AP2110

**Additional Hose Pkgs** − Most Reactor systems are available in an additional hose pkg., which includes: • System • Whip hose • Multiple spray hoses *To order this package, replace the first number with the gun type and the second number with "H" (for hose). Fusion AP = AH; Fusion PC = FH; Fusion CS = CH; Probler P2 = PH For example: System 272110 in an additional hose package with a Fusion AP gun, becomes part number AH2110* 

Choice of gun Fusion AP, PC, CS or Probler P2



# Equipment for Coatings Applications













					***************************************	1000000
	Air (A Series)	Electric (E Series)			Hydraulic (H Series)	
MODEL	A-XP1	E-10hp	E-XP1	Reactor 2 E-XP2™	Reactor 2 H-XP2™	Reactor 2 H-XP3™
Max Working Pressure	3500 psi (240 bar, 24.0 MPa)	2500 psi (172 bar, 17.2 MPa)	2500 psi (172 bar, 17.2 MPa)	3500 psi (240 bar, 24.0 MPa)	3500 psi (240 bar, 24.0 MPa)	3500 psi (240 bar, 24.0 MPa)
Min Working Pressure	N/A	N/A	N/A	N/A	1200 psi (83 bar, 8.3 MPa)	850 psi (59 bar, 5.9 MPa)
Max Hose Length	210 ft (64 m)	105 ft (32 m)	210 ft (64 m)	310 ft (94 m)	310 ft (94 m)	410 ft (125 m)
Max Fluid Temp	170°F (77°C)	170°F (77°C)	190°F (88°C)	190°F (88°C)	190°F (88°C)	190°F (88°C)
Output	1.5 gal (5.7 L) / min	1 gal (3.8 L) / min	1 gal (3.8 L) / min	2 gal (7.6 L) / min	1.5 gal (5.7 L) / min	2.8 gal (10.6 L) / min
Weight	250 lb (114 kg)	239 lb (108 kg)	342 lb (155 kg)	350 lb (159 kg)	556 lb (252 kg)	600 lb (272 kg)
Reactor App Compatible	No	No	Yes	Yes	Yes	Yes
Ordering Information	24Y165 230V, 1-ph — 56A 230V, 3-ph — 46A 380V, 3-ph — 26A	120V 24T100 230V 24T900	With 10.2 kW heater: 230V, 1-ph — 69A 259024 230V, 3-ph — 43A 259033 400V, 3-ph — 24A 259029	With 15.3 kW heater: 272112 - Elite 272012 - standard  *Amps 230V, 1-ph — 100A 230V, 3-ph — 59A 400V, 3-ph — 35A	With 15.3 kW heater:  17H162 - Elite 17H062 - standard  *Amps  230V, 1-ph — 100A 230V, 3-ph — 59A 400V, 3-ph — 35A	With 20.4 kW heater: 230V, 3-ph — 95A 17H174 - Elite 17H074 - standard 400V, 3-ph — 52A 17H176 - Elite 17H076 - standard
Packages	‡	‡	‡	‡ Δ	‡ Δ	‡ Δ
Operation manual	3A1569	332144	312065	333023	334945	334945
Repair manual	3A1570	332144	312066	333024	334946	334946

<sup>\*</sup>Reactor systems can be wired for all voltages: 230V - 1ph; 230V - 3ph; 400V - 3ph

- **‡ Basic Pkgs –** Most Reactor systems are available in a basic package, which includes: • Choice of gun Fusion AP, PC or Probler P2 To order this package, replace the first two part numbers with the gun type. Fusion AP = AP; Fusion PC = FP; Probler P2 = P2

  For example: System 272110 in a basic package with a Fusion AP gun, becomes part number AP2110
- **Additional Hose Pkgs** Most Reactor systems are available in an additional hose pkg., which includes: To order this package, replace the first number with the gun type and the second number with "H" (for hose). Fusion AP = AH; Fusion PC = FH; Probler P2 = PH
- Whip hose
- Multiple spray hoses
- Choice of gun Fusion AP, PC or Probler P2

For example: System 272112 in an additional hose package with a Fusion AP gun, becomes part number AH2112

<sup>‡</sup> Basic packages available

<sup>△</sup> Additional hose packages available



## **GRACO HEADQUARTERS**

#### **WORLDWIDE HEADQUARTERS**

right to make changes at any time without notice.

Graco Inc. 88-11th Avenue N.E. Minneapolis, MN 55413 Tel: 612-623-6000

## **Graco Has You Covered**

Facilities Worldwide for Global Support



## **Quality First**

At Graco we pride ourselves on providing best-in-class products. Engineered solutions are manufactured in our own facilities, with the highest standards in the industry. We provide you with world-class customer support and expertise to help solve your application challenges.



### **Global Reach**

Graco has facilities across the globe to provide you with the products and service you need, where you live. Plus, Graco has dedicated field experts in all areas of the world to support the products we sell.



## **Product Capabilities**

Graco has a broad range of products that are engineered and tested to perform in the harshest environments so you can be certain your equipment is protected and working at peak performance.

## Contact us today!