




Integrated PowerStation™

Advanced Power Solution for Reactor® 2

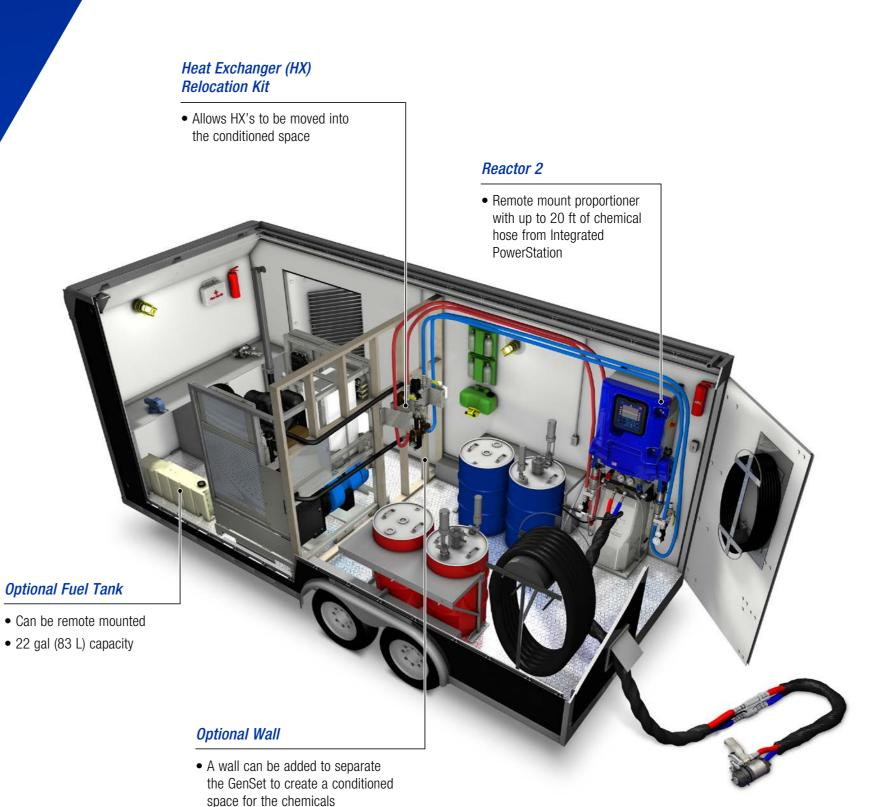
Change the way you configure
your rig and prepare for the jobsite.
The all new Integrated PowerStation,
including a Tier 4 Final engine, features
a compact design, smaller footprint, and is
plug-and-play with standard Reactor® 2
proportioners, making it easy to set up your rig
and to start spraying quickly. A Graco engineered
solution that gives you more air power, more auxiliary
power, more layout flexibility, more heat options and more
fuel savings.







Plug-and-play with Reactor 2 allows for more spray rig configuration. You can locate the Reactor 2 up to 20' away from your GenSet. Easily install the Integrated PowerStation in a separate room for better temperature control of your chemicals.



Optional proportioner and fuel tank
pallets can be attached to the Integrated
PowerStation to make a truly portable unit that
can be easily moved and even dropped on a jobsite.
The open pallet design also provides easy access and
maintenance to critical components: heat recovery system,
air compressor and engine.

Reactor 2 Proportioner

 Plug and Play design allows standard Reactor 2 models to be used: E-30, E-XP2, H-30 and H-XP2

Optional Fuel Tank and Pallet

 Fuel tank and pallet are separate optional items to maximize your configurations

Inlet Manifold Blocks

- Supplied with Integrated PowerStation
- Allows A and B chemicals to go through inlet strainers before being heated at HX's

Optional Reactor 2 Pallet

 Easily attaches to Integrated PowerStation pallet for maximum portability

Reactor 2 Pallet

Compact Design

- Self contained on a single pallet for easy setup and mobility
- Pallet designed for easy connection with Reactor and fuel tank pallets

The Integrated PowerStation, with its upgraded Tier 4 Diesel engine, allows you to turn your standard Reactor 2 into an "integrated" version with an inovative design that re-purposes wasted heat to save diesel fuel while increasing horsepower. Graco's patented dual coolant loop design ensures that the A and B materials are isolated from the engine coolant, which provides constant, even temperatures.

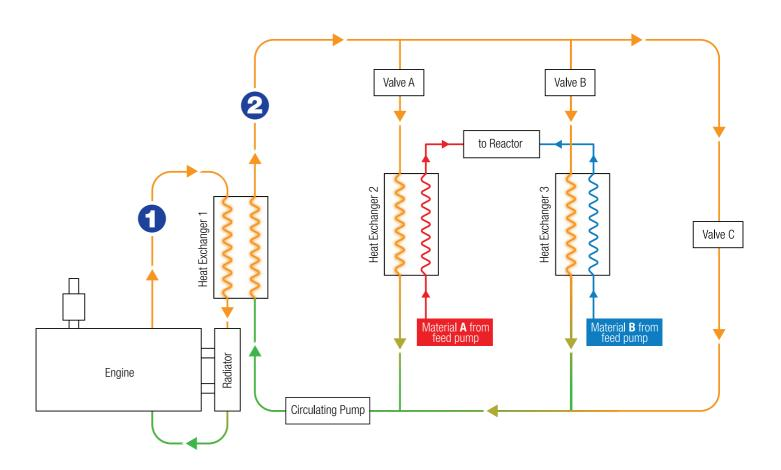


Engine Coolant Loop

Engine coolant goes through heat exchanger 1 and transfers the heat from the engine to the coolant in the secondary loop. Graco's controls turn the radiator fan on when additional cooling is required.

Secondary Coolant Loop

Coolant in the secondary loop continually circulates when valve C is open, maintaining a consistent temperature. When material heating is required, valve C closes, and valves A and B open. This allows the coolent in the secondary loop to go through heat exchangers 2 and 3, thereby transferring the heat to the A and B materials.



Fast material heating gets you up and running quicker.

With just one pass through the heat exchanger, materials can be heated to a Delta T (change in temperature) of 100°F (56°C) (Max Delta T 140°F when using 4 kW boost heat). That's 25% more than a standard Reactor model. Because of this better Delta T performance, you don't have to wait as long for materials to preheat.

Refrigerated Air Dryer (standard on some models)

- Efficiently removes water from air supply
- Keeps gun and transfer pumps working correctly

- Turn AC on/off
- Controls air pressure for A and B feed pumps, agitator and gun
- Preplumbed to provide simplified installation and less assembly time



Heat Recovery System

- Heat Exchanger (HX) system recovers heat from the engine coolant and transfers it to the A and B materials
- Allows for smaller engine by reducing electrical heat load
- Nickel braised heat exchangers for increased corrosion resistance
- Optional relocation kit available

PTO Shroud

- Protects PTO connection from fluids
- Provides guarding for belts and pinch points
- Provides a convenient hook to hold a 5 gal pail when draining coolant or A/B chemicals




Electrical Distribution Panel

- Breaker panel for Reactor and auxilary equipment
- Breaker space provided for 30+ amp auxiliary power at 240V

Genset Controller and Load Center

- Integrated engine controls allow for convenient and easy start up
- Monitors engine and provides diagnostics
- Load center communicates with Reactor 2



Engine Power Take-off (PTO)

- Efficient belt driven air compressor
 - Allows for more auxiliary electrical power



- No tank required
- Pulse free continuous air
- Low maintenance, low noise
 - Long service life

The Integrated PowerStation utilizes a compact design while maintaining easy access to key service points.

Charge Air Cooler

- Engine is turbo charged for reduced altitude degradation
- Increased engine horsepower
- Provides large power band for increased performance

Remote AC Oil Fill Point

• Easy and convenient access to add oil to your AC

Tier 4 Final Compliance Diesel Engine

- Smaller engine reduces diesel fuel consumption
- Easy access to key service points

Alternator

• Space efficient pancake style

Radiator

- Radiator can be easily ducted and exhausted from your spray rig
- Radiator fan is controlled by the Reactor to accurately regulate the coolant temperature



Two configurations of the Integrated

PowerStation are available factory assembled

with a Reactor 2 proportioner. These new part numbers

make it easier to install for customers not wanting to separate

the proportioner from the Integrated PowerStation. The turnkey

units come fully assembled and wired from Graco.

Reactor 2 Proportioner

 Turnkey configurations available for both electric and hydraulic Reactor 2 models: E-30, 10kW, part #272010 H-40, 10kW, part #17H031

Fluid Hoses

 All fluid hoses between the proportioner and PowerStation will be supplied and installed

Electrical Connections

 All electrical connections between the proportioner and PowerStation will be supplied and installed

Properly Configured

 Heaters are properly wired and ADM are configured for use with PowerStation



GenSet and Reactor pallet fastened together for easy setup and mobility

GenSet

• Turnkey systems utilize 35 cfm air compressor

Technical Information _____

The Graco Integrated PowerStation has your needs in mind. Compact, portable and easily configured to meet the demands of your business.

DESCRIPTION	Integrated PowerStation Tier 4 Final, no air compressor	Integrated PowerStation Tier 4 Final, 20 cfm air compressor	Integrated PowerStation Tier 4 Final, 35 cfm air compressor
MODEL NUMBER	979200	979201	979202
ENGINE	Kohler KDI1903TCR, 33.6 kW		
ALTERNATOR	Mecc Alte, 240V, 1-PH, 90A, 22 kVA		
COMPRESSOR	Not Included	Hydrovane HV04: 20 cfm, 5HP	Hydrovane HR07: 35 cfm, 10HP
AIR DRYER	Not Included	Hankison HIT20: 22 cfm	Hankison HIT35: 35 cfm
AUXILIARY POWER	No Compressor, 4 kW boost heat: 36A @ 240V, 60Hz 20 or 35 cfm Air Compressor, 4 kW boost heat: 31.7A @ 240V, 60Hz (Using 2 kW boost heat add 8.3A @ 240V) Check with local electrical laws for confirmation of use.		
AIR CONTROLS	Not Included	Included	Included
PALLET SIZE	46.75 x 37.5 x 58 in (W x L x H)	46.75 x 37.5 x 58 in (W x L x H)	46.75 x 37.5 x 58 in (W x L x H)
WEIGHT	1690 lbs	1820 lbs	1900 lbs
FUEL CONSUMPTION	25% Engine Load: 0.49 gal/hr 50% Engine Load: 0.97 gal/hr 75% Engine Load: 1.46 gal/hr 100% Engine Load: 1.94 gal/hr		
FUEL TANK	Not Included (optional kit 24K390)		
ELECTRICAL PANEL	Square D: QO Load Center		

Simple Ordering Process





Select a standard Reactor 2 proportioner or package.

Choose an E-30 or H-30 for your spray foam application needs or an E-XP2 or H-XP2 for your polyurea application needs. You may also choose to use your existing Reactor 2.



Step 2:

Select an Integrated PowerStation model.

Choose a PowerStation without an air compressor (no air dryer, no air controls), with a 20 cfm air compressor or with a 35 cfm air compressor.



Step 3:

Select any optional kit(s) if necessary.

Customize the system to meet your needs with an optional fuel tank, Reactor pallet, fuel tank pallet or remote mount heat exchanger.

Ordering Information

Integrated PowerStation

979200 Integrated PowerStation, no air compressor
979201 Integrated PowerStation, 20 cfm air compressor
979202 Integrated PowerStation, 35 cfm air compressor

Turnkey Integrated PowerStation

998010 Integrated PowerStation, 35 cfm air compressor, Reactor 2 E-30 and Reactor pallet All fluid and electrical connections assembled and provided.

998020 Integrated PowerStation, 35 cfm air compressor, Reactor 2 H-30 and Reactor pallet

All fluid and electrical connections assembled and provided.

Turnkey Integrated PowerStation Multi Hose Packages

AH8010 Integrated PowerStation, 35 cfm air compressor, Reactor 2 E-30, Reactor pallet,

Fusion AP Gun, Whip Hose and 5 Xtreme Wrap Hoses.
All fluid and electrical connections assembled and provided.

AH8020 Integrated PowerStation, 35 cfm air compressor, Reactor 2 H-30, Reactor pallet.

Fusion AP Gun, Whip Hose and 5 Xtreme Wrap Hoses.
All fluid and electrical connections assembled and provided.

Optional Kits

24K390 Fuel Tank25E306 Reactor Pallet25E307 Fuel Tank Pallet

25B067 Heat Exchanger Relocation Kit



GRACO HEADQUARTERS

WORLDWIDE HEADQUARTERS

Graco Inc. 88-11th Avenue N.E. Minneapolis, MN 55413 Tel: 612-623-6000

Graco Has You Covered

Facilities Worldwide for Global Support



Quality First

At Graco we pride ourselves on providing best-in-class products. Engineered solutions are manufactured in our own facilities, with the highest standards in the industry. We provide you with world-class customer support and expertise to help solve your application challenges.



Global Reach

Graco has facilities across the globe to provide you with the products and service you need, where you live. Plus, Graco has dedicated field experts in all areas of the world to support the products we sell.



Product Capabilities

Graco has a broad range of products that are engineered and tested to perform in the harshest environments so you can be certain your equipment is protected and working at peak performance.

Contact us today!

12