



# **Color Change Platform**



Infinite Flexibility for Industrial Finishing Automation.

PROVEN QUALITY. LEADING TECHNOLOGY.

# Less Time and Waste with More Flexibility for Almost Any Application

Graco's IniFlex platform of compact color change components offers manufacturers the infinite flexibility they need to decrease color change times and reduce flushing waste.

IniFlex fits into almost any application that requires compact color change valves.

This includes, but is not limited to:

- > painting robots with on-arm color change capability
- reciprocators with automatic paint spray guns
- single and plural component mixing systems that control fluid pressure and/or flow

# Easy to Integrate and Maintain

- Standard tools are all that's needed to set up and support any combination of Iniflex components.
- Quick connect fluid connections accelerate installation and upgrades. They also speed up maintenance and repair.
- Offset fluid connector set screws make each color change valve easy to access and service.



# **Compact, Lightweight and Durable**

- IniFlex components work well in tight spaces, like robot arms,without weighing them down.
- Stainless steel parts last longer and are compatible with more materials than the plastic parts found in other systems.

## **Scalable**

- IniFlex integrates with new and existing color change systems and proportioning equipment.
- Modularity meets big, medium or small production needs and budgets.

# **Reduce Flushing Waste and Cut Color Change Times**

## **Flushes Cleanly**

Flushing a system in between color changes can waste time, material – and money. That's why we designed the Iniflex color change valve assembly to flush cleanly – without having to use a lot of solvent.


As fluid flows through the valve assembly, it swirls around, instead of settling in. Minimal accumulation – or dead space – means minimal solvent is needed. Decreased solvent use not only saves money, it can help save the environment.

Click here to watch the video.

## **Mixes Material Close to Spray Gun**

If you want to speed up color change times, you need to mix material closer to the point of spraying. That's why you can closely place IniFlex color change valves next to most automatic paint spray guns.

This on-arm robot assembly features the auto gun assembly. While spraying one color, you can flush out another color and have the next color ready in seconds.



# Meeting You Where You're at with Automation

Whether you're setting up a new automated finishing system or upgrading a current installation, IniFlex makes accommodating diverse requirements and budgets more flexible than ever before. Of the infinite solutions possible, here are a few examples of how to configure Iniflex components.



# 1

For flow control with a Graco ProMix 2KS plural component mixing system, a **two-component (2K) dosing/mixing block** features a compact, low volume design.

- No material dead spots furthers fast flushing times and low waste.
- Innovative static mixer design requires less space



For fast color changes with single component paint, a **fluid flow meter** and **pressure regulator** maintain flow rates and fluid pressure.

# 3

For even faster color applications, a **switcher block** can supply paint to an applicator, while simultaneously dumping, flushing and loading another color.

# **Ordering Information**

**Color Stacks** 

**Configuration Number Matrix.** 

Sample Configuration Number:

## Order all you need or only what you need!

With IniFlex, you can order everything you need in one assembly, or choose individual components.

For more detailed information, reference manual: #3A8637

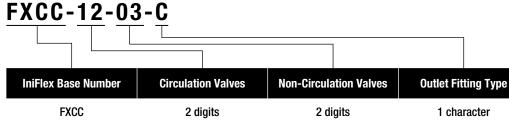




FXCC0001: Single IniFlex Non Circulation Valve Kit\*

#### FXCC0100: Single IniFlex **Circulation Valve Kit**\*


\*Kit includes valve body and actuator, tie rods and seals. Fluid fittings shown but not included, must be ordered separately.



\*The IniFlex Plug (FXCCxxxxC) is a disposable shipping plug. Its removal allows connection with other IniFlex components.

00-18

\*\*The Quick Socket (FXCCxxxxS) outlet connects with Quick Socket fittings. This allows direct connections, for example, to your proportioner system.



00-18

C IniFlex Plug\* Quick Socket\*\*

S

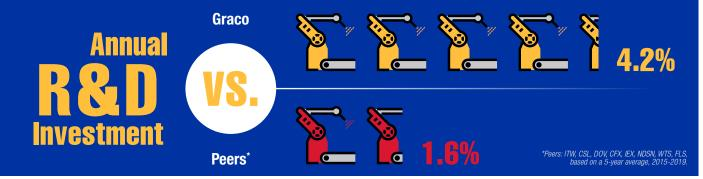
5

## **Ordering Information Switcher Block Configuration Number Matrix.** Side 1 Sample Configuration Number: FXSB-F-1 Side 2 FXSBF12 **IniFlex Base Number Gun Flush** Side 1 Dump Side 2 Dump FXSB 1 character 1 digit 1 digit X None X None X None F Gun flush dump Side 1 dump 2 Side 2 dump 1 **Automatic Gun** FXAG04: Two non-circulation valves per side FXAG22: One non-circulation and one circulation valve per side FXAG40: Two circulation valves per side FXAG04 NOTE: This assembly comes pre-configured with two valves per side, for a total of only four valves;

2 x 2 circulation valves, 2 x 2 non-circulation valves or one of each per side (non-circulation for solvent supply connection followed by circulation valve for fluid on each side).

# **Continually Improving Finishing Automation**

Compared to other industrial equipment makers worldwide, Graco annually invests more than double its profits into research and development. This assures continual improvement for IniFlex and other automated paint system components.



**AMERICAN BUILT QUALITY!** 

IniFlex color change valves are designed, manufactured with globally sourced components, assembled, and factory-tested in the USA



#### **Meters** The T connection is used primarily to connect with a color change **Configuration Number Matrix**. stack (FXCC) outlet port. Sample Configuration Number: FX250-S-T The K connection is a IniFlex Link and fits any IniFlex component. **IniFlex Base Number** Meter Cable **Outlet Connection** FX250 1 character 1 character X None X None The S connection is a Quick FXCC0401S **S** 50 ft (15.2 m) T & IniFlex Link Socket fitting that connects Т IniFlex Link (x2) IniFlex components to non-IniFlex Κ S Quick Socket & IniFlex Link components.

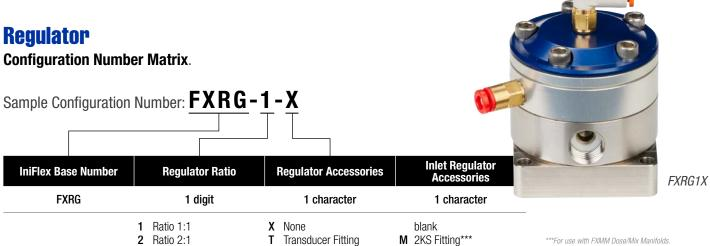
# **Quick Socket Fluid Fittings**

**Configuration Number Matrix.** 

Sample Configuration Number: <b>FXF-B-01</b>		
IniFlex Base Number	Fitting Style	Pack Quantity
FXF	1 character	2 digits
	P NPT	<b>01</b> Qty 1
	B BSPP	<b>10</b> Qty 10
	N Nylon Tube*	20 Qty 20
	F FEP Tube**	<b>50</b> Qty 50



Fittings come with 0-ring seal(s) and cone point socket screw(s) \*FXFN Nylon Tube Quick Socket Fittings for use with nylon tubing part #061132 \*\*FXFF FEP Quick Socket Fittings for use with FEP tubing part #597350



3 Ratio 3:1

- Т Transducer Fitting
- M 2KS Fitting\*\*\*



#### **ABOUT GRACO**

Founded in 1926, Graco is a world leader in fluid handling systems and components. Graco products move, measure, control, dispense and apply a wide range of fluids and viscous materials used in vehicle lubrication, commercial and industrial settings.

The company's success is based on its unwavering commitment to technical excellence, world-class manufacturing and unparalleled customer service. Working closely with qualified distributors, Graco offers systems, products and technology that set the quality standard in a wide range of fluid handling solutions. Graco provides equipment for spray finishing, protective coating, paint circulation, lubrication, and dispensing sealants and adhesives, along with power application equipment for the contractor industry. Graco's ongoing investment in fluid management and control will continue to provide innovative solutions to a diverse global market.

### **GRACO LOCATIONS**

*MAILING ADDRESS* P.O. Box 1441 Minneapolis, MN 55440-1441 Tel: 612-623-6000 Fax: 612-623-6777

#### AMERICAS

*MINNESOTA* Worldwide Headquarters Graco Inc. 88-11th Avenue N.E. Minneapolis, MN 55413

#### **EUROPE**

*BELGIUM* European Distribution Center Graco Distribution BV Industrieterrein-Oude Bunders Slakweidestraat 31 3630 Maasmechelen, Belgium Tel: 32 89 770 700 Fax: 32 89 770 777

## **ASIA PACIFIC**

AUSTRALIA Graco Australia Pty Ltd. Suite 17, 2 Enterprise Drive Bundoora, Victoria 3083 Australia Tel: 61 3 9468 8500 Fax: 61 3 9468 8599

#### CHINA

Graco Fluid Equipment (Shanghai) Co.,Ltd Building 7, No. 1-2, Wenshui Road 299 Jing'an District Shanghai 200436 P.R. China Tel: 86 512 6260 5711 Fax: 86 21 6495 0077

#### INDIA

Graco Hong Kong Ltd. India Liaison Office Room 432, Augusta Point Regus Business Centre 53 Golf Course Road Gurgaon, Haryana India 122001 Tel: 91 124 435 4208 Fax: 91 124 435 4001

#### JAPAN

Graco K.K. 1-27-12 Hayabuchi Tsuzuki-ku, Yokohama 224-0025, Japan Tel: 81 45 593 7300 Fax: 81 45 593 7301

#### KOREA

Graco Korea Inc. 38, Samsung 1-ro 1-gil Hwaseong-si, Gyeonggi-do, 18449 Republic of Korea Tel: 82 31 8015 0961 Fax: 82 31 613 9801

All written and visual data contained in this document are based on the latest product information available at the time of publication. Graco reserves the right to make changes at any time without notice.

Graco is certified ISO 9001.

Europe +32 89 770 700 FAX +32 89 770 777 WWW.GRACO.COM

> ©2021 Graco Distribution BV 345190ENEU Rev. A 11/21 Printed in Europe. All other brand names or marks are used for identification purposes and are trademarks of their respective owners. For more information on Graco's intellectual property, see www.graco.com/patent or www.graco.com/trademarks.