

InvisiPac[™] Feed System

3A4937G

ΕN

For feeding adhesives to the InvisiPac Hot Melt Delivery System. For professional use only.



Important Safety Instructions

Read all warnings and instructions in this manual and in the InvisiPac Hot Melt Delivery System manual. Save all instructions.

Feed Kit 25C193 Single feed system.

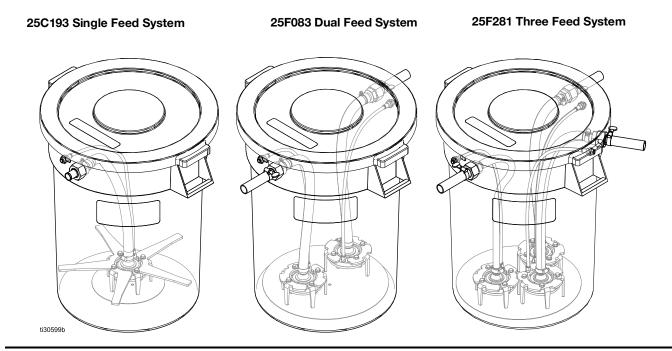
(Includes 10 feet of vacuum tube and 10 feet of 3/8 in. air tube)

Feed Kit 25F083 Dual feed system.

(Includes 10 feet of vacuum tube and 10 feet of 3/8 in. air tube)

Feed Kit 25F281 Three feed system.

(Not shown) (Includes 10 feet of vacuum tube and 10 feet of 3/8 in. air tube)



Contents

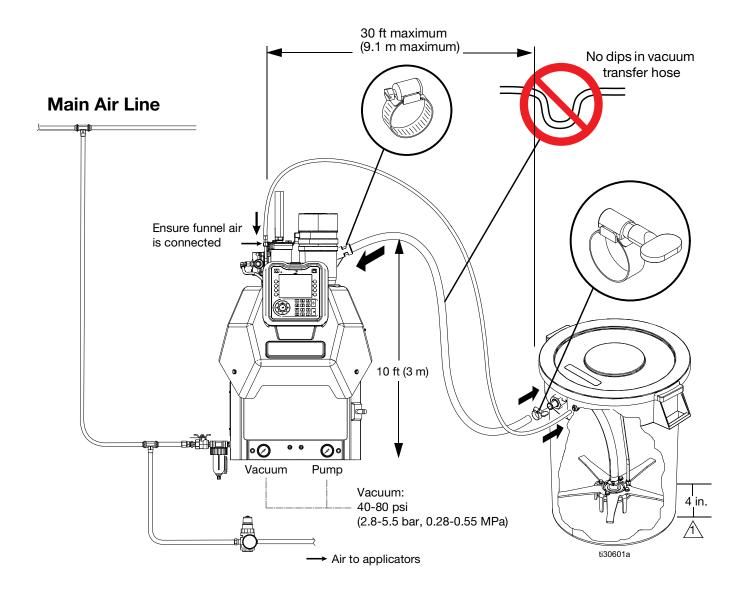
Contents	Feed Kit 25F083 Dual Feed System7
Installation 3	Feed Kit 25F281 Three Feed System9
Feed Kit 25C193	Accessories
Feed Kit 25F083 4	Technical Specifications
Feed Kit 25F281 5	Graco Standard Warranty14
Parts 6	
Feed Kit 25C193 6	

Related Manuals

Manual	Description
3A4938	InvisiPac HM25c Hot Melt Delivery System, Instructions - Parts
3A7259	InvisiPac HM10 Hot Melt Delivery System, Instructions
333347	InvisiPac HM25 and HM50 Tank-Free Hot Melt Delivery System, Instructions

Installation

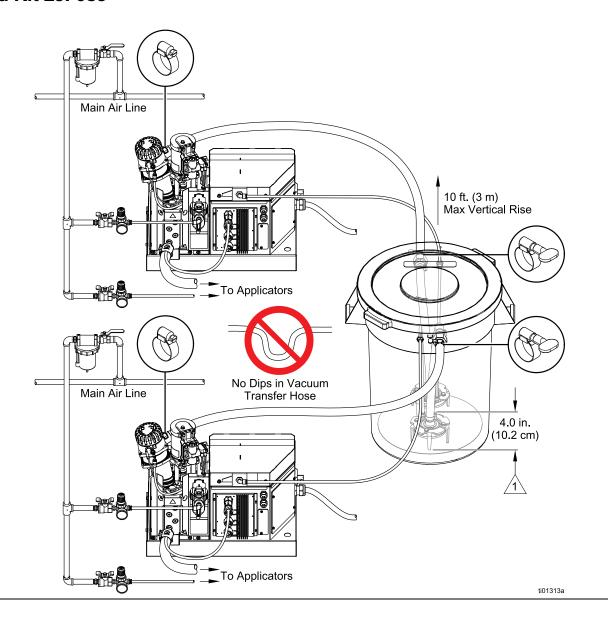
Feed Kit 25C193



A For optimum performance, always keep shaker arms covered with glue pellets (approximately 4 in.).

NOTE: See system manual for required system installation settings.

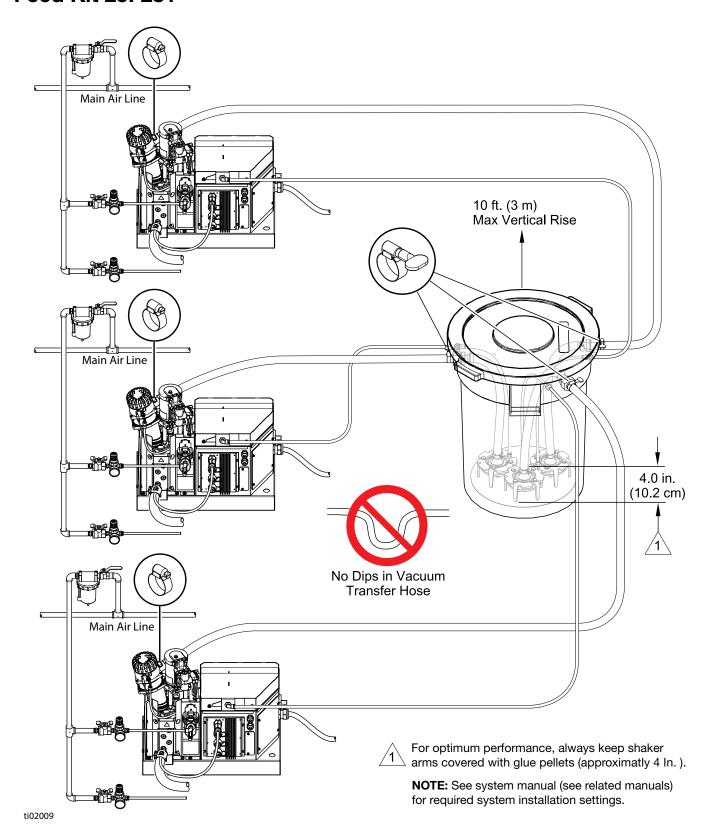
Feed Kit 25F083



For optimum performance, always keep shaker arms covered with glue pellets (approximately 4 in.).

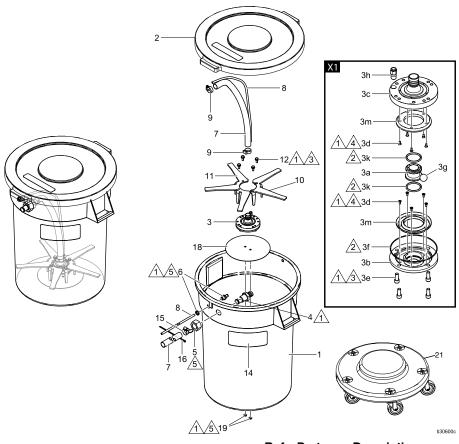
NOTE: See system manual for required system installation settings.

Feed Kit 25F281



Parts

Feed Kit 25C193



				•					
Ref.	Part	Description	Qty.	UOM	Ref.	Part	Description	Qty.	UOM
1▲	17C460	HOPPER, chicklet feed	1	EA	9	125370‡	CLAMP, hose, dia. 11/16-1-1/2	2	EA
2	17C470	COVER, hopper	1	EA			in.		
3	26A287	SHAKER, ball/vac	1	EA	10	17N572	ARM, shaker (3 arm)	1	EA
3a		INSERT, vac	1	EA	11	17P233	ARM, shaker (2 arm)	1	EA
3b		HOUSING, vac, top	1	EA	12	110963	SCREW, cap, flange head	4	EA
Зс		HOUSING, vac, bottom	1	EA	14	17P382	LABEL	1	EA
3d		SCREW, fhsc, 6-32 x 0.375, sst	10	EA	15	129621‡	•	1	EA
Зе		SCREW, 5/16-18 x .75	4	EA	16	125871	CABLE TIE	4	EA
3f		O-RING, seal	1	EA			PLATE, bottom	1	EA
3q		BALL, tungsten carbide, .750	1	EA	19▲		NUT, flange	. 2	EA
3h		FITTING, air	2	EA	21	129745	DOLLY, feed system	1	EA
3k		PACKING, o-ring	2	EA	Λ	Apply rem	novable thread locker		
3m		RACE, feed shaker	2	EA	/2	Apply gre	ase to seals		
3n		LUBRICANT, grease	AR	EA	A	Torque to	15 ft-lb (20.3 N∙m)		
Зр		SEALANT, anaerobic	AR	EA		•	,		
4	†	FITTING, bulkhead	1	EA	<u>/4</u> \	\ I orque to	7 in-lb (9.4 N∙m)		
5	†	NUT, 1 1/4-12	1	EA	<u>/</u> 5\	Torque to	5 ft -lb (6.7 N•m)		
6	598449	BULKHEAD, union	1	EA	† Inc	luded in Ki	t 17R717		
7	‡	TUBE, clear pvc	10	FT	‡ Inci	luded in Ki	t 17R718		
8	‡	HOSE, nylon, wpr 250 psi	12	FT	▲ Inc	cluded in ki	t 26A368		

Feed Kit 25F083 Dual Feed System

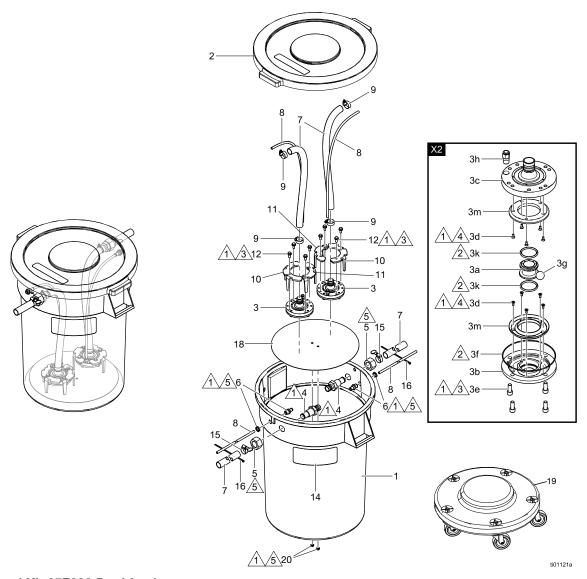


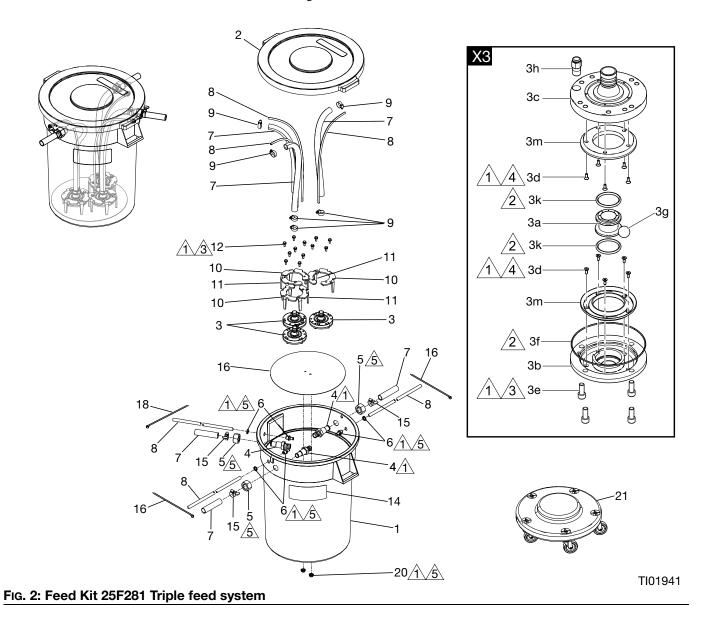
Fig. 1: Feed Kit 25F083 Dual feed system

Ref.	Part	Description	Qty.	UOM
1	17C460	HOPPER, chicklet feed	1	EA
2	17C470	COVER, hopper	1	EA
3	26A287	SHAKER, ball/vac	2	EA
3a		INSERT, vac	1	EA
3b		HOUSING, vac, top	1	EA
3c		HOUSING, vac, bottom	1	EA
3d		SCREW, fhsc, 6-32 x 0.375, sst	10	EA
3e		SCREW, 5/16-18 x .75	4	EA
3f		O-RING, seal	1	EA
3g		BALL, tungsten carbide, .750	1	EA
3h		FITTING, air	2	EA

Ref.	Part	Description Qty. U		UOM
3k		PACKING, o-ring	2	EA
3m		RACE, feed shaker	2	EA
3n		LUBRICANT, grease	AR	EA
Зр		SEALANT, anaerobic	AR	EA
4	†	FITTING, bulkhead	1	EA
5	†	NUT, 1 1/4-12	1	EA
6	598449	BULKHEAD, union	2	EA
7	‡	TUBE, clear pvc	10	FT
8	‡	HOSE, nylon, wpr 250 psi	12	FT
9	125370‡	CLAMP, hose, dia. 11/16-1-1/2 in.	2	EA
10	18E214	ARM, shaker, 3 blade, short	2	
11	18E213	ARM, shaker, 2 blade short	2	EA
12	110963	SCREW, cap, flange head	8	EA
14	17P382	LABEL	2	EA
15	129621‡	CLAMP, hose, turn-key	1	EA
16	125871	CABLE TIE	8	EA
18		PLATE, bottom	1	EA
19		NUT, flange	2	EA
21	129745	DOLLY, feed system	1	EA
\triangle	Apply rem	novable thread locker to threads		

- Apply grease to seals
- ⚠ Torque to 7 in-lb (9.4 N•m)
- ↑ Torque to 5 ft -lb (6.7 N•m)
- † Included in Kit 17R717
- ‡ Included in Kit 17R718

Feed Kit 25F281 Three Feed System



Qty.UOM Ref. **Part Description** 1 17C460 HOPPER, chicklet feed EΑ 1 2 17C470 COVER, hopper EΑ 3 3 26A287 SHAKER, ball/vac EΑ 1 За ---- INSERT, vac EΑ 1 3b HOUSING, vac, top EΑ Зс ---- HOUSING, vac, bottom EΑ

3d	SCREW, mach, flat head	10	EΑ
3е	SCREW, 5/16-18 x .75	4	EΑ
3f	O-RING, seal	1	EΑ
3g	BALL, tungsten carbide, .750	1	EΑ
3h	FITTING, air	1	EΑ

† Included in Kit 17R717 ‡ Included in Kit 17R718

Ref.	Part	Description	Qty.l	JOM
3k		PACKING, o-ring	2	EΑ
3m		RACE, feed shaker	2	EΑ
3n		LUBRICANT, grease	AR	EΑ
3р		SEALANT, anaerobic	AR	EΑ
4	†	FITTING, bulkhead	1	EΑ
5	†	NUT, 1 1/4-12	1	EΑ
6	598449	BULKHEAD, union	3	EΑ
7	‡	TUBE, clear pvc	10	FT
8	‡	HOSE, nylon, wpr 250 psi	12	FT
9	125370‡	CLAMP, hose, dia. 11/16-1-1/2 in.	2	EΑ
10	18E214	ARM, shaker, 3 blade, short	3	EΑ
11	18E213	ARM, shaker, 2 blade short	3	EΑ
12	110963	SCREW, cap, flange head	12	EΑ
14	17P382	LABEL	2	EΑ
15	129621‡	CLAMP, hose, turn-key	1	EΑ
16	125871	CABLE TIE	12	EΑ
18		PLATE, bottom	1	EΑ
19		NUT, flange	2	EΑ
21	129745	DOLLY, feed system	1	EΑ
\triangle	Apply rem	novable thread locker to threads		
2	Apply great	ase to seals		
<u> </u>	Torque to	15 ft-lb (20.3 N•m)		
<u> </u>	Torque to	7 in-lb (9.4 N•m)		
<u>/</u> 5\	Torque to	5 ft -lb (6.7 N•m)		

Accessories

Part	Description
24R043	30 ft feed hose kit, includes hose clamp (2) clear PVC tube (30 ft), 3/8 in. nylon hose (34 ft), cable tie (10)
129745	Feed Bin Dolly
17D747	Filtered Cover

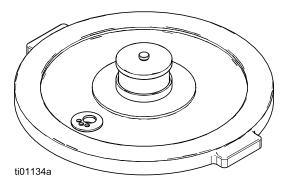


Fig. 1: Filtered Cover

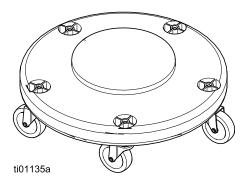


Fig. 2: Feed Bin Dolly

Parts

Technical Specifications

Vacuum Transfer Specifications				
	US	Metric		
Maximum Vacuum Transfer Hose Length	30 ft	9.1 m		
Maximum Vacuum Transfer Hose Maximum Vertical Rise	10 ft	3.0 m		
Vacuum Transfer Operating Pneumatic Pressure Range (set with regulator on front of system)	40-100 psi	280-690 kPa (2.8-6.9 bar)		
Vacuum Transfer Air Consumption at 40 psi (280 kPa, 2.8 bar)	9.5 scfm (intermittent duty; 4% at 25 lb/hr)	16.1 scmh (intermittent duty; 4% at 11.3 kg/hr)		
Vacuum Transfer Air consumption at 80 psi (550 kPa, 5.5 bar)	17.2 scfm (intermittent duty; 4% at 25 lb/hr)	29.2 scmh (intermittent duty; 4% at 11.3 kg/hr)		

Graco Standard Warranty

Graco warrants all equipment referenced in this document which is manufactured by Graco and bearing its name to be free from defects in material and workmanship on the date of sale to the original purchaser for use. With the exception of any special, extended, or limited warranty published by Graco, Graco will, for a period of eighteen months from the date of sale, repair or replace any part of the equipment determined by Graco to be defective. This warranty applies only when the equipment is installed, operated and maintained in accordance with Graco's written recommendations.

This warranty does not cover, and Graco shall not be liable for general wear and tear, or any malfunction, damage or wear caused by faulty installation, misapplication, abrasion, corrosion, inadequate or improper maintenance, negligence, accident, tampering, or substitution of non-Graco component parts. Nor shall Graco be liable for malfunction, damage or wear caused by the incompatibility of Graco equipment with structures, accessories, equipment or materials not supplied by Graco, or the improper design, manufacture, installation, operation or maintenance of structures, accessories, equipment or materials not supplied by Graco.

This warranty is conditioned upon the prepaid return of the equipment claimed to be defective to an authorized Graco distributor for verification of the claimed defect. If the claimed defect is verified, Graco will repair or replace free of charge any defective parts. The equipment will be returned to the original purchaser transportation prepaid. If inspection of the equipment does not disclose any defect in material or workmanship, repairs will be made at a reasonable charge, which charges may include the costs of parts, labor, and transportation.

THIS WARRANTY IS EXCLUSIVE, AND IS IN LIEU OF ANY OTHER WARRANTIES, EXPRESS OR IMPLIED, INCLUDING BUT NOT LIMITED TO WARRANTY OF MERCHANTABILITY OR WARRANTY OF FITNESS FOR A PARTICULAR PURPOSE.

Graco's sole obligation and buyer's sole remedy for any breach of warranty shall be as set forth above. The buyer agrees that no other remedy (including, but not limited to, incidental or consequential damages for lost profits, lost sales, injury to person or property, or any other incidental or consequential loss) shall be available. Any action for breach of warranty must be brought within two (2) years of the date of sale.

GRACO MAKES NO WARRANTY, AND DISCLAIMS ALL IMPLIED WARRANTIES OF MERCHANTABILITY AND FITNESS FOR A PARTICULAR PURPOSE, IN CONNECTION WITH ACCESSORIES, EQUIPMENT, MATERIALS OR COMPONENTS SOLD BUT NOT MANUFACTURED BY GRACO. These items sold, but not manufactured by Graco (such as electric motors, switches, hose, etc.), are subject to the warranty, if any, of their manufacturer. Graco will provide purchaser with reasonable assistance in making any claim for breach of these warranties.

In no event will Graco be liable for indirect, incidental, special or consequential damages resulting from Graco supplying equipment hereunder, or the furnishing, performance, or use of any products or other goods sold hereto, whether due to a breach of contract, breach of warranty, the negligence of Graco, or otherwise.

FOR GRACO CANADA CUSTOMERS

The Parties acknowledge that they have required that the present document, as well as all documents, notices and legal proceedings entered into, given or instituted pursuant hereto or relating directly or indirectly hereto, be drawn up in English. Les parties reconnaissent avoir convenu que la rédaction du présente document sera en Anglais, ainsi que tous documents, avis et procédures judiciaires exécutés, donnés ou intentés, à la suite de ou en rapport, directement ou indirectement, avec les procédures concernées.

Graco Information

For more information about InvisiPac, visit www.InvisiPac.com or email Invisi-Pac@graco.com.

TO PLACE AN ORDER, contact your Graco distributor or call to identify the nearest distributor.

For technical assistance or customer service, call toll free: 1-800-458-2133.

All written and visual data contained in this document reflects the latest product information available at the time of publication.

Graco reserves the right to make changes at any time without notice.

This manual contains English. MM 3A4937

Graco Headquarters: Minneapolis International Offices: Belgium, China, Japan, Korea

GRACO INC. P.O. BOX 1441 MINNEAPOLIS, MN 55440-1441Copyright 2008, Graco Inc. is registered to I.S. EN ISO 9001

copyright 2008, Graco Inc. is registered to i.s. EN 150 9 www.graco.com Revision G, May 2024